A Guide to J.P. Morgan U.S. Sector Rotator 5 Index (Annuity Series)

A Dynamic Investment Strategy That Targets Stable Growth While Managing Market Risk



J.P. Morgan U.S. Sector Rotator 5 Index (Annuity Series)

J.P. Morgan U.S. Sector Rotator 5 Index (Annuity Series), "The Index," was created in 2016 as a proprietary, multi-asset-class index for The Standard. The Index is sponsored by J.P. Morgan, one of the world's leading investment banks offering a wide range of products to institutional investors, distributors, corporations, and private investors. J.P. Morgan is a proven pioneer of investable indices, demonstrating innovative capabilities in multiple areas.

In an ever-changing world of economic indicators and indices, this guide is meant to help interested individuals understand in more detail how The Index will be calculated.

To learn more about The Index and to see its current value, visit: http://www.jpmorganindices.com/indices/summary/JPUSSC5A

An Innovative Way to Accumulate Growth

The Index provides access to an innovative, focused investment strategy that seeks to obtain consistent returns by dynamically* adjusting investment allocations based on market conditions. The Index is based on the idea that a static index allocation may not be optimal when market conditions change. Key features of The Index include:



Targeted Exposure Through Sector Investing: Selecting the five best-performing U.S. market sectors out of the ten possible.



Dynamic Allocation: Each month, The Index dynamically adjusts investment allocations to sector funds that have recently exhibited the strongest performance.



Risk Management: The Index aims to manage risk and reduce the potential for large index declines by allocating weights to selected sector funds based in part on volatility, a measure of risk. Higher volatility sectors will have a lower weighting and lower volatility sectors will have a higher weighting.



^{*} As defined on page 5 of this Guide.



Targeted Exposure through Sector Investing

The Power of Focusing

The Index provides opportunities for growth by targeting the best performing U.S. market sectors.

Sector investing focuses on particular segments of the economy, as opposed to investing in the broad market. The goal of sector investing is to give exposure to market segments that may have a better opportunity to outperform depending on where the economy is in the business cycle.

The Index selects from ten sector funds and one bond fund, allowing for the flexibility to adapt to a variety of market conditions.

	Funds	Sector	Currency	Tickers
U.S. Market Sectors	The Consumer Discretionary Select Sector SPDR® Fund	Consumer Discretionary	USD	XLY
	The Consumer Staples Select Sector SPDR® Fund	Consumer Staples	USD	XLP
	The Energy Select Sector SPDR® Fund	Energy	USD	XLE
	The Financial Select Sector SPDR® Fund	Financial	USD	XLF
	The Health Care Select Sector SPDR® Fund	Health Care	USD	XLV
	The Industrial Select Sector SPDR® Fund	Industrial	USD	XLI
	The Utilities Select Sector SPDR® Fund	Utilities	USD	XLU
	The Materials Select Sector SPDR® Fund	Materials	USD	XLB
	The Technology Select Sector SPDR® Fund	Technology	USD	XLK
	iShares® U.S. Real Estate ETF	Real Estate	USD	IYR
Bond Fund	PIMCO Total Return Active Exchange-Traded Fund		USD	BOND

4 The Standard

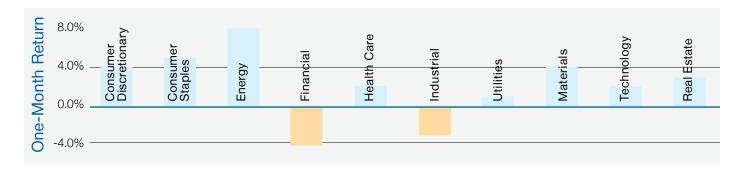
Dynamic Allocation

Rotate Into What's Performing Well

The Index utilizes a momentum-based strategy, based on the proposition that assets with recent positive performance are more likely to continue such positive trends in the near future. On a monthly basis, The Index aims to rotate exposure into the five sector funds exhibiting the strongest positive returns. The monthly process is as follows:

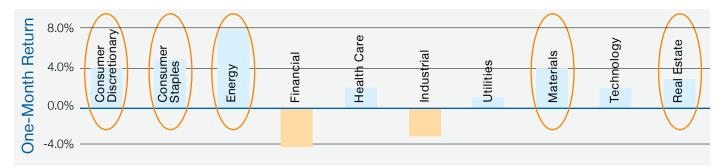
Evaluate Performance

Each month, The Index evaluates each of the ten U.S. market sectors based on their past month's return.



2) Select the Best Performers

The top five U.S. market sectors with the strongest positive performance will be selected. The bond fund will only be included if there are less than five sector funds with positive performance.



3) Strategically Weighted Funds

The selected funds are strategically weighted with the goal of managing risk and providing stable returns. Higher volatility sectors will have a lower weighting and lower volatility sectors will have a higher weighting.

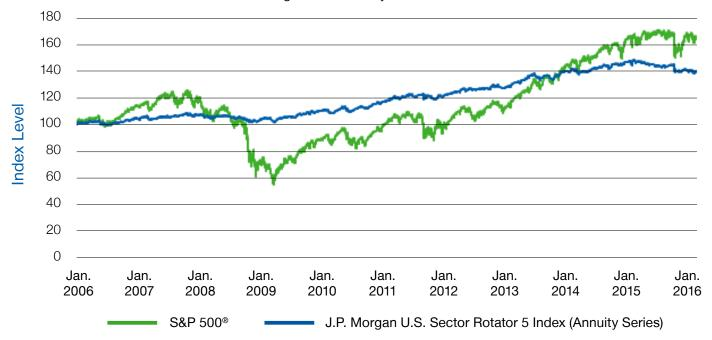
Sector	Volatility	Weighting	Rationale	
Higher Volatility Equity Sectors	^	₩	Higher volatility sectors are given less weighting	
Lower Volatility Equity Sectors	>		Lower volatility sectors are given more weighting	



Risk Management

Target consistent returns using risk management

Stability in an index makes its returns more consistent. While volatile markets create uncertainty in returns and can impact performance, The Index is designed to manage risk and, on a hypothetical backtested basis, would have generated steady returns in various markets.



Hypothetical chart and graph, for illustrative purposes only, of The Index's performance versus the S&P 500 from January 2006 to January 2016; actual results will vary for index returns and crediting variables. The Index includes a 0.50% annual index fee associated with the ongoing maintenance and execution of The Index's strategy. This fee, deducted daily, is already reflected in the performance and daily closing price of The Index. The return of The Index is stated as an excess return, calculated as the price return of its constituent funds, with dividends reinvested, minus the return of the cash constituent, which represents a financing cost and is based on 2-month and 3-month LIBOR (London Interbank Offering Rate). The financing cost approximates the cost of maintaining a position using borrowed funds. For purposes of this hypothetical chart and graph, both The Index and the S&P 500 were set equal to 100 at the beginning of the relevant measurement period.

- From 2006-2016, over a ten year period, the S&P 500 averaged a 4.22% annualized return with 20.84% realized volatility while the J.P. Morgan U.S. Sector Rotator 5 Index (Annuity Series), if in existence, would have averaged a 3.22% annualized return with 4.59% realized volatility.
- From July 1, 2007 to July 1, 2009, at the height of the financial crisis, the S&P 500 was down -38.58% while the J.P. Morgan U.S. Sector Rotator 5 Index (Annuity Series), if in existence, would have been up 0.42%.

What is Volatility?

Volatility is a measure of the variability of returns. Higher volatility typically indicates more unpredictability for an investment. The J.P. Morgan U.S. Sector Rotator 5 Index (Annuity Series) is designed to target 5% volatility by reducing equity exposure during periods of higher volatility and leveraging the portfolio during periods of lower volatility. As a result of targeting 5% volatility, The Index typically is partially uninvested (in which case The Index reflects no return for the uninvested portion), and is occasionally invested in 100% or more of the portfolio.

The end result of this strategy is lower volatility and more consistent returns. Looking back 10 years, The Index, if in existence, would have had significantly lower realized volatility than the S&P 500, resulting in smoother and more consistent returns.

6 The Standard

The J.P. Morgan U.S. Sector Rotator 5 Index (Annuity Series) ("JPMorgan Index") has been licensed to Standard Insurance Company ("The Standard") for its benefit. Neither The Standard nor Strategic Choice Annuity 7 (the "Annuity Product") is sponsored, operated, endorsed, sold or promoted by J.P. Morgan Securities LLC ("JPMS") or any of its affiliates (together and individually, "JPMorgan"). JPMorgan makes no representation and no warranty, express or implied, to purchasers of the Annuity Product (or any person taking exposure to it) or any member of the public in any other circumstances (each a "Purchaser"): (a) regarding the advisability of investing in or purchasing securities or other financial or insurance products generally or in the Annuity Product particularly; or (b) the suitability or appropriateness of an exposure to the JPMorgan Index in seeking to achieve any particular objective. It is for those taking an exposure to the Annuity Product and/or the JPMorgan Index to satisfy themselves of these matters and such persons should seek appropriate professional advice before making any investment or purchasing insurance. JPMorgan is not responsible for and does not have any obligation or liability in connection with the issuance, administration, marketing or trading of the Annuity Product. The publication of the JPMorgan Index and the referencing of any asset or other factor of any kind in the JPMorgan Index do not constitute any form of investment recommendation or advice in respect of any such asset or other factor by JPMorgan and no person should rely upon it as such. JPMorgan does not act as an investment adviser or investment manager in respect of the JPMorgan Index or the Annuity Product and does not accept any fiduciary duties in relation to the JPMorgan Index, The Standard, the Annuity Product or any Purchaser.

The JPMorgan Index has been designed and is compiled, calculated, maintained and sponsored by or on behalf of JPMorgan without regard to The Standard, the Annuity Product or any Purchaser. The ability of The Standard to make use of the JPMorgan Index may be terminated on short notice and it is the responsibility of The Standard to provide for the consequences of that in the design of the Annuity Product. JPMorgan does not accept any legal obligation to take the needs of any person who may invest in an Annuity Product into account in designing, compiling, calculating, maintaining or sponsoring the JPMorgan Index or in any decision to cease doing so.

JPMorgan does not give any representation, warranty or undertaking, of any type (whether express or implied, statutory or otherwise) in relation to the JPMorgan Index, as to condition, satisfactory quality, performance or fitness for purpose or as to the results to be achieved by an investment in the Annuity Product or any data included in or omissions from the JPMorgan Index, or the use of the JPMorgan Index in connection with the Annuity Product or the veracity, currency, completeness or accuracy of the information on which the JPMorgan Index is based (and without limitation, JPMorgan accepts no liability to any Purchaser for any errors or omissions in that information or the results of any interruption to it and JPMorgan shall be under no obligation to advise any person of any such error, omission or interruption). To the extent any such representation, warranty or undertaking could be deemed to have been given by JPMorgan, it is excluded save to the extent that such exclusion is prohibited by law. To the fullest extent permitted by law, JPMorgan shall have no liability or responsibility to any person or entity (including, without limitation, to any Purchasers) for any losses, damages, costs, charges, expenses or other liabilities howsoever arising, including, without limitation, liability for any special, punitive, indirect or consequential damages (including loss of business or loss of profit, loss of time and loss of goodwill), even if notified of the possibility of the same, arising in connection with the design, compilation, calculation, maintenance or sponsoring of the JPMorgan Index or in connection with the Annuity Product.

The JPMorgan Index is the exclusive property of JPMorgan. JPMorgan is under no obligation to continue compiling, calculating, maintaining or sponsoring the JPMorgan Index and may delegate or transfer to a third party some or all of its functions in relation to the JPMorgan Index.

JPMorgan may independently issue or sponsor other indices or products that are similar to and may compete with the JPMorgan Index and the Annuity Product. JPMorgan may also transact in assets referenced in the JPMorgan Index (or in financial instruments such as derivatives that reference those assets). It is possible that these activities could have an effect (positive or negative) on the value of the JPMorgan Index and the Annuity Product.

The Annuity Product is not sponsored, promoted, sold or supported in any other manner by Solactive AG nor does Solactive AG offer any express or implicit guarantee or assurance either with regard to the results of using the JPMorgan Index and/or index trade mark or the index level at any time or in any other respect. The index is calculated and published by Solactive AG. Solactive AG uses its best efforts to ensure that the JPMorgan Index is calculated correctly. Irrespective of its obligations towards JPMorgan, Solactive AG has no obligation to point out errors in the JPMorgan Index to third parties including but not limited to Purchasers, The Standard and/or financial intermediaries of the Annuity Product. Neither publication of the JPMorgan Index by Solactive AG nor the licensing of the JPMorgan Index or index trade mark for the purpose of use in connection with the Annuity Product constitutes a recommendation by Solactive AG to invest capital in said Annuity Product nor does it in any way represent an assurance or opinion of Solactive AG with regard to any purchase of this Annuity Product.

Each of the above paragraphs is severable. If the contents of any such paragraph is held to be or becomes invalid or unenforceable in any respect in any jurisdiction, it shall have no effect in that respect, but without prejudice to the remainder of this notice.

SI 17751 (7/16)



Annuities are intended as long-term savings vehicles. The Strategic Choice Annuity is a product of Standard Insurance Company. It may not be available in some states and may at times be referenced as an equity-indexed annuity. The annuity is not guaranteed by any bank or credit union and is not insured by the FDIC or any other governmental agency. The purchase of an annuity is not a provision or condition of any bank or credit union activity. Some annuities may go down in value.

The guarantees of the annuity are based on the financial strength and claims-paying ability of Standard Insurance Company. An annuity should not be purchased as a short-term investment. As an investor you are cautioned to carefully review an index annuity for its features, costs, risks and methods of calculating the variables.

"Standard & Poor's 500" and "S&P 500®" are trademarks of The McGraw-Hill Companies, Inc. and have been licensed for use by Standard Insurance Company. The Product is not sponsored, endorsed, sold or promoted by Standard & Poor's and Standard & Poor's makes no representation regarding the advisability of purchasing the Product.

The S&P 500 index does not reflect dividends paid on the underlying stocks.

The Standard is a marketing name for StanCorp Financial Group, Inc. and subsidiaries. Insurance products are offered by Standard Insurance Company of 1100 SW Sixth Avenue, Portland, Oregon, in all states except New York, where insurance products are offered by The Standard Life Insurance Company of New York of 360 Hamilton Avenue, Suite 210, White Plains, New York. Products not available in all states. Product features vary by state and company, and are solely the responsibility of each subsidiary. Each company is solely responsible for its own financial condition. Standard Insurance Company is licensed to solicit insurance business in all states except New York. The Standard Life Insurance Company of New York is licensed to solicit insurance business in only the state of New York.

Standard Insurance Company 1100 SW 6th Avenue Portland, OR 97204

www.standard.com